Hassan II Academy of Science and Technology Plenary Session on Computational Science and Engineering February, 15-18, 2012

Survey on Adaptive Finite Volume in Engineering and Science: Computational Fluid Dynamics in Industry

Fayssal Benkhaldoun - Adaptive Finite Volume Method in CFD

LAGA - PRES Sorbonne Paris Cité - France

March 19, 2012

Fayssal Benkhaldoun - Adaptive Finite Volume Method in CFD H2AST, Plenary Session, February, 15-17, 2012, Rabat, Morocco

(日) (同) (日) (日)

The objective of this presentation is to introduce a survey on efficient numerical methods for stiff problems in computational fluid dynamics. In particular, developing an adaptive finite volume blackbox has became one of the active research fields worldwide. In this survey we present a review on recent advances in adaptive

finite volume methods for industrial applications. More precisely, we discuss the application of this class of methods to the following situations:

- Combustion
- Plasma Physics
- Flows in porous media

• • = • • = •

The first part of this talk presents a combustion problem where we address the numerical simulation of a triple flame ignition. This phenomena is of great importance for car design industries among others.

In the second part plasma physics problems are considered. Research in this field is crucial for example for the treatment of contaminated media, for ITER Tokamak safety issues (nuclear industry) and for fast laser assisted combustion in aerospace engineering. Here we focuse mainly on a propagation phenomena of the streamer discharge in cold plasma.

The last section of this presentation is focused on practical problems for multiphase flows in porous media. This part of our survey covers engineering problems in petroleum industry as well as the CO2 storage in confined and unconfined aquifers.

3

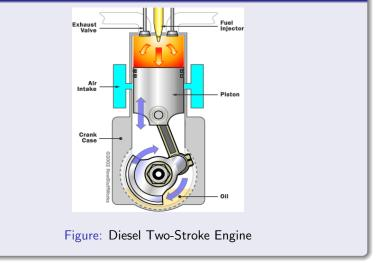
FLAME IGNITION AROUND A DROPLET

in collaboration with Roland Borghi⁺ and Imad Elmahi^{*}

+ Professeur émérite de l'Université de Marseille - France
 * Professeur de l'Enseignement Suprieur - ENSA - Oujda - Maroc

Droplet ignition and burning subject of great interest; Fuel droplets dispersed in an oxidizing gaseous medium; Propagation of a flame zone in a premixed spray; Droplet inflammation: many practical combustion devices; Liquid-fuelled rocket, diesel engines; Important impact on the production of pollutants; Wide range of technological applications; great interest for safety problems.

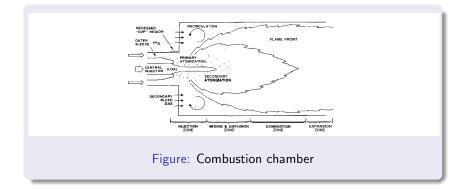
Picture of Diesel Engine



A ►

· < E > < E >

э



Fayssal Benkhaldoun - Adaptive Finite Volume Method in CFD H2AST, Plenary Session, February, 15-17, 2012, Rabat, Morocco

・ロト ・回ト ・ヨト ・ヨト

æ

Small droplets vaporize the preheating zone;

Spray flame is a classical premixed flame;

Flame propagates towards the unburnt mixture due to the heat and mass diffusion from the burnt gases;

Different situation when time necessary for droplet vaporization is larger than the transit time in the preheated zone;

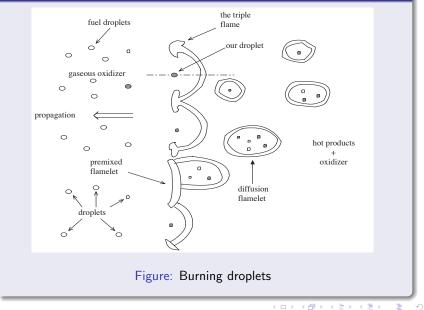
Liquid large droplets can be found behind the premixed flame;

Premixed flame is broken locally by a droplet surrounded by a mixture too rich to allow a flame to persist.

Roland Borghi Triple Flame Conjecture (1994)

Hence, in many locations, the premixed flamelet is connected with a diffusion flamelet that envelopes a droplet or a group of droplets, showing a so called triple flame.

Burning droplets



Triple flame structure

A triple flame is a flame structure generated by flame propagation in a partially premixed system;

The mixture fraction, Z, determines the burning velocity, sL;

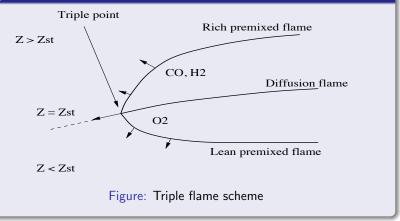
The flame in a partially premixed field propagates preferentially along surfaces of stoichiometric mixture, i.e. near Z = Zst where flame speeds are maximum;

The lean and rich premixed flame branches propagate with a lower burning velocity than the leading edge of the flame, called the triple point;

Behind premixed flame front, unburnt intermediates (CO and H2), and unburnt oxidant, burn as a diffusion flame.

伺 ト く ヨ ト く ヨ ト

Triple flame structure



Fayssal Benkhaldoun - Adaptive Finite Volume Method in CFD H2AST, Plenary Session, February, 15-17, 2012, Rabat, Morocco

・ 同 ト ・ ヨ ト ・ ヨ ト

э

Triple flame interest

Potential role triple flames play in flame propagation in partially premixed mixtures;

Understanding of stabilization of turbulent diffusion flames;

Role in the ignition processes of non-premixed systems;

Provide information concerning pollutant formation due to large NOx emissions in turbulent flames.

Combustion proces: one-step overall chemical reaction;

Fuel + ν Oxidizer \longrightarrow Products;

 ν : stoichiometric oxidizer/fuel mass ratio;

Model solving equations of continuity, fuel species diffusion, and energy

Mathematical Model

$$\frac{\partial W}{\partial t} + \frac{\partial (F_{nv} + F_v)(W)}{\partial x} + \frac{\partial (G_{nv} + G_v)(W)}{\partial y} = S(W) \quad (1)$$

$$W = (\rho, \rho u, \rho v, E, \rho Y_F, \rho Y_O)^t,$$

$$F_{nv}(W) = (\rho u, \rho u^2 + P, \rho u v, (E + P)u, \rho u Y_F, \rho u Y_O)^t,$$

$$G_{nv}(W) = (\rho v, \rho u v, \rho v^2 + P, (E + P)v, \rho v Y_F, \rho v Y_O)^t,$$

$$F_v(W) =$$

$$, \left(0, -\sigma_{xx}, -\sigma_{yx}, -(u\sigma_{xx} + v\sigma_{yx} - q_x), -D\frac{\partial Y_F}{\partial x}, -D\frac{\partial Y_O}{\partial x}\right)^t,$$

$$G_v(W) =$$

$$\left(0, -\sigma_{xy}, -\sigma_{yy}, -(u\sigma_{xy} + v\sigma_{yy} - q_y), -D\frac{\partial Y_F}{\partial y}, -D\frac{\partial Y_O}{\partial y}\right)^t,$$

$$S(W) = (0, 0, 0, \omega \Delta Q, -M_F \omega, -\nu M_O \omega)^t.$$

Fayssal Benkhaldoun - Adaptive Finite Volume Method in CFD H2AST, Plenary Session, February, 15-17, 2012, Rabat, Morocco

< ∃ > < ∃ >

э

Consider the hyperbolic part of the equations (1)

$$W_t + F_{nv}(W)_x + G_{nv}(W)_y = 0$$
(2)

classically called the Euler equations.

Note
$$\mathcal{F}_{nv}(W, \vec{n}) = n_x F_{nv}(W) + n_y G_{nv}(W)$$
:
$$\int_{\Gamma_{ij}} \mathcal{F}_{nv}(W, \vec{n}) d\sigma = \Phi(W_i, W_j, \vec{n}_{ij}) meas(\Gamma_{ij})$$

where Γ_{ii} is the interface between two triangles T_i and T_i .

Roe proposed a particular choice of $\Phi(W_i, W_j, \vec{n}_{ij})$ (Roe 1981):

$$\Phi(W_{i}, W_{j}, \vec{n}_{ij}) = \frac{1}{2} [\mathcal{F}_{nv}(W_{i}, \vec{n}_{ij}) + \mathcal{F}_{nv}(W_{j}, \vec{n}_{ij})] \qquad (3)$$
$$- \frac{1}{2} |A(\tilde{W}, \vec{n}_{ij})| (W_{j} - W_{i})$$

Conservativity condition:

$$\mathcal{F}_{n\nu}(W_j,\vec{n}_{ij}) - \mathcal{F}_{n\nu}(W_i,\vec{n}_{ij}) = A(\tilde{W},\vec{n}_{ij})(W_j - W_i)$$

Fayssal Benkhaldoun - Adaptive Finite Volume Method in CFD H2AST, Plenary Session, February, 15-17, 2012, Rabat, Morocco

MUSCL-FVM method

For the first order accurate scheme described above, the values of the variables at a cell face are taken to be the cell-centered values on either side of the face.

The scheme obtained is monotone but has a poor accuracy, due to the large amount of numerical dissipation.

The extension to second order upon unstructured meshes is realized here by supposing that the states are in a set of linear piecewise functions in each control volume, and using the MUSCL technique due to Van Leer (1985).

The Diffusive Flux

When discretizing the diffusive part of (1), one has to evaluate term such as

$$\int_{\Gamma_{ij}} \left(a' \frac{\partial a}{\partial x} n_x + b' \frac{\partial b}{\partial y} n_y\right) d\sigma$$

where a (respectively b) is either u, v, T, Y_F or Y_O ; a' (respectively b') is either u, v, P, Y_F or Y_O .

The Green-Gauss divergence Theorem

$$\frac{\partial a}{\partial x}|_{\Gamma_{ij}} \simeq \frac{1}{meas(\mathcal{C}_{dec})} \sum_{\varepsilon \in \partial \mathcal{C}_{dec}} \frac{1}{2} (a_{N_1} + a_{N_2}) \int_{\varepsilon} n_{x\varepsilon} \, d\sigma$$

where N_1 and N_2 are the nodes of an edge ε of ∂C_{dec} . a_{N_1} and a_{N_2} are respectively the values of the state a on the node N_1 and N_2 .

Fayssal Benkhaldoun - Adaptive Finite Volume Method in CFD H2AST, Plenary Session, February, 15-17, 2012, Rabat, Morocco

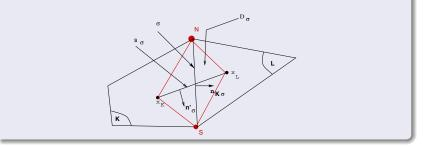
・ 同 ト ・ ヨ ト ・ ヨ ト …

-

VFdiamond scheme

1

$$\nabla_{\sigma} u_h = \frac{1}{2|D_{\sigma}|} \left[(u_L - u_K) |\sigma| \mathbf{n}_{K,\sigma} + (u_S - u_N) |s_{\sigma}| \mathbf{n}_{\sigma}' \right]$$

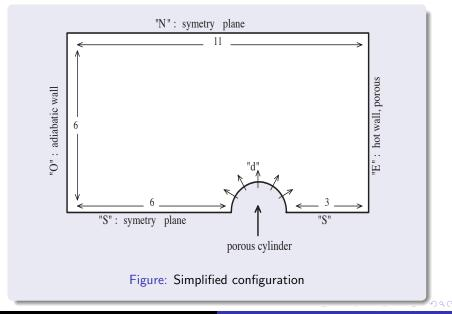


Fayssal Benkhaldoun - Adaptive Finite Volume Method in CFD H2AST, Plenary Session, February, 15-17, 2012, Rabat, Morocco

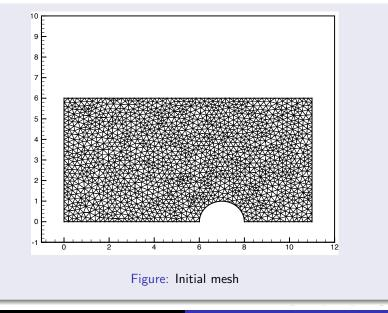
・ロン ・部 と ・ ヨ と ・ ヨ と …

æ

Numerical Investigation



Numerical Investigation



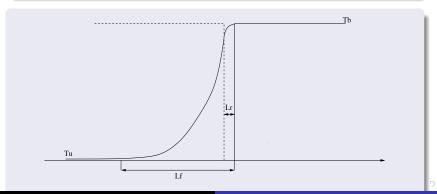
Adaptive Mesh Refinement

High degree of stiffness due to the very different space and time scales;

Thinness of the reaction zone;

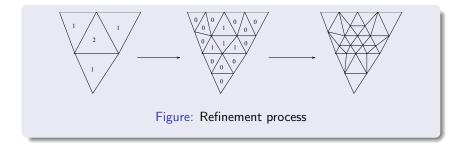
Mesh adaptation method is needed during the calculation;

Adaptive procedure based on multi-level refinement and unrefinement,



Algorithm based upon a multi level hierarchical tree data structure; Following the local values of some criterion on macro-element K, an integer array called *IADIV* is apdated;

At time $t^n = n\Delta t$, IADIV(K) = m means that K has to be divided into 4^m triangles.



Simulation Results

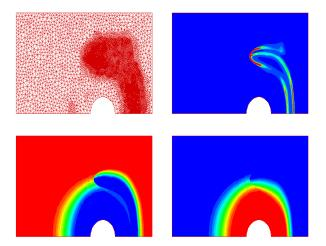
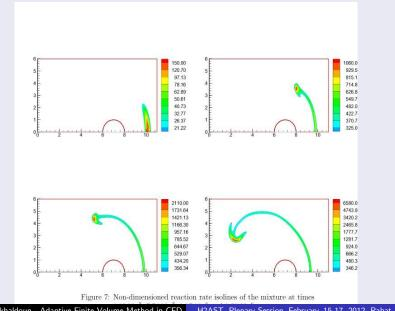
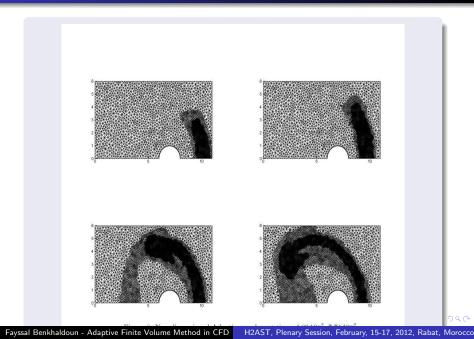


Figure: From left to right and top to bottom: Adaptive mesh, Reaction rate, Oxygen and Fuel

Reaction rate isovalues evolution



Adaptive mesh



The numerical study gave relevant results for the study of droplets ignition in a spray;

It could be shown that the ignition of droplets may occur by involving a triple flame propagation, provided that the reactions are fast enough or droplets large enough;

Results have been obtained only because a mesh adaption, allowing refinements and unrefinements, has been successfully implemented;

The Diamond GreenGauss type interpolation used for the approximation of the diffusion is also found to be determinant

• • = • • = •

Publications

- I. Elmahi, F. Benkhaldoun, R. Borghi, S. Raghay, "Ignition of fuel issuing from a porous cylinder located adjacent to a heated wall: a numerical study", *Combust. Theory Modelling*, 8 (2004) pp 789-809.
- I. Elmahi, F. Benkhaldoun, R. Vilsmeier, O. Gloth, A. Patschull, D. Hanel, "Finite Volume Simulation of a Droplet Flame Ignition on Unstructured Meshes", *Journal of Applied and Computational Mathematics*, Volume 103, Issue1, (1999), pp 195–213.
 - F. Benkhaldoun, R. Borghi, M. Gonzalez, "A nine point finite volume computation of droplet flame ignition", *Comp. Meth. in Applied Mech. and Eng.*, (1994), 114 pp 295–305.

・ 同 ト ・ ヨ ト ・ ヨ ト

Bibliography

- J A van Oijen and L P H de Goey, A numerical study of confined triple flames using a flamelet-generated manifold *Combust. Theory Modelling*, 8 (2004) pp 141-163
- Coudiere Y, Vila J P and Villedieu, Convergence of a finite volume scheme for a diffusion problem *First Int. Symp. on Finite Volumes* for Complex Applications (Rouen, France), (1996) pp 161-168
- Borghi R, The links between turbulent combustion and spray combustion and their modelling Transport *Phenomena in Combustion*, (1995), vol 1, ed S H Chan (London: Taylor and Francis) pp 1-18
- Borghi R, Spray in combustion: can we build models unified with turbulent combustion? ICLASS-94 Invited Plenary Paper, (1994), IP-3, Rouen, France

PROPAGATION OF STREAMER DISCHARGE IN COLD PLASMA

in collaboration with Jaroslav Fort⁺, Khaled Hassouni^{**} and Jan Karel^{*}

⁺ Head of Department of Applied Mathematics CTU Prague
** Head of Laboratoire des Sciences des Procédés et des Matriaux (LSPM) - CNRS - France

* Czech Technical University (CTU) of Prague

Fayssal Benkhaldoun - Adaptive Finite Volume Method in CFD H2AST, Plenary Session, February, 15-17, 2012, Rabat, Morocco

(人間) ト く ヨ ト く ヨ ト

Nuclear energy:

Fission: breaking up heavier nuclei into lighter, more stable ones;

Fusion: combining elements to form heavier ones;

Sunrise example: fusion of hydrogen to helium using deuterium;

Fusion: Necessity to confine plasma long enough;

The confinement is achieved by using magnetic fields in tokamaks.



Figure: Tokamak view

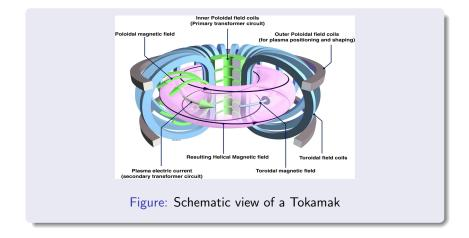
Fayssal Benkhaldoun - Adaptive Finite Volume Method in CFD H2AST, Plenary Session, February, 15-17, 2012, Rabat, Morocco

A B > A B >

Temperatures required for fusion: Destruction of any material that comes into contact with the plasma;

The next generation of tokamak, ITER, is presently under construction in France and it is expected that first plasma operation will occur in 2018.

Tokamak Scheme



Fayssal Benkhaldoun - Adaptive Finite Volume Method in CFD H2AST, Plenary Session, February, 15-17, 2012, Rabat, Morocco

<ロ> <部> < 部> < き> < き> < き</p>

Challenges before energy generation from fusion can be a reality; Study of short events generating large heat loads and vessel forces; A disruption in a tokamak is an uncontrolled loss of confinement; Damaging effect on tokamak components; Loss of confinement: Both thermal and magnetic energy loss. Streamer interest:

Removal of NOx gas at atmospheric pressure;

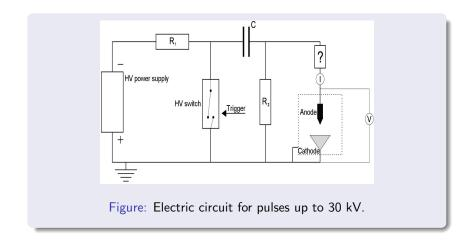
Selective technique: producing high energy electrons without heating the gas;

High electrons energy: excitation, dissociation and ionization of the gas;

Give chemically active species and hence decomposition of the pollutant;

Future European environmental standards (NOx emissions must be reduced from 180 to 80 mg / km in 2014) with reasonable cost

Streamer experiment: Electric circuit



Positive streamers in air at 17.5 kV, in a point-plane geometry





Figure: Positive streamers with a gap of 25 mm shows 70 branches

Evolution of an anode directed streamer in a strong homogeneous background field of 100 kV/cm



Transient plasmas: initiation of combustion in propulsion systems and combustion engines;

Corona discharges: overcome the limitations of conventional electric discharges and laser discharge since:

(1) Many streamers with similar energy content, as opposed to a single, unnecessarily large and intense arc;

(2) Can initiate combustion in a larger volume,

(3) the size and shape of the ignition volume can be tailored using the geometry of the anode and cathode.

With recent advances in pulsed power electronics, such discharges can be produced with very high efficiencies in a system of reasonable cost, size and weight.




Figure: Images of corona discharges with plain rod electrode. left: axial view of corona discharge using smooth disk attached to electrode to concentrate discharge at one axial location; right: axial view with 4-needles attached to electrode to concentrate discharge at one axial location and 4 azimuthal locations

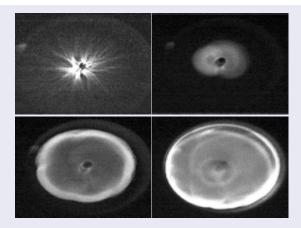


Figure: Sequential photographs (33 ms between images) of axial view of corona discharge ignition of a 6.5% CH4-air mixture at 1 atm, pulse energy 464 mJ, plain electrode. Chamber diameter is 51 mm.

Considered phenomenon:

Lowly ionized matter exposed to high intensity electric field;

Apparition of a non-equilibrium ionization processes: the discharges;

Various forms depending on the spatio-temporal characteristics of the electric field

One distinguishes the dark, glow or arc discharges such as leaders and streamers;

We've focused on streamers, that are growing filaments of plasma;

Dynamics controlled by highly localized and nonlinear space charge regions.

Basic 2D model of streamer motion;

Convection - diffusion equation for electrons;

simplified equation for ions;

Poissons equation for electric field potential.

Difficulty:

Coupling of electric field and electron motion;

Stiff source terms;

Very steep gradients of unknowns in region of moving front of streamer.

General form of streamer equation

The general form of the streamer equations writes:

$$\frac{\partial n_e}{\partial t} + div(n_e \overrightarrow{v_e} - De \overrightarrow{\nabla} n_e) = S_e,$$
$$\frac{\partial n_i}{\partial t} = S_e,$$
$$\Delta V = k \cdot (n_e - n_i),$$

- n_e electron density;
- n_i ion density;
- ve electron drift velocity;
- De diffusion coefficient;
- S_e source term;
- V electric potential;
- $k = \frac{e}{\epsilon_0}$ constant;
- e elementary charge;
- ϵ_0 permittivity of vacuum; Closure:

$$\vec{E} = -grad(V).$$

Electron drift velocity:

$$\begin{split} & \text{if } \ \frac{\|\vec{E}\|}{n} > 2 \cdot 10^{-15}, \quad v_e = -\left[7.4 \cdot 10^{21} \cdot \frac{\|\vec{E}\|}{n} + 7.1 \cdot 10^6\right] \cdot \frac{\vec{E}}{\|\vec{E}\|}, \\ & 10^{-16} < \frac{\|\vec{E}\|}{n} \le 2 \cdot 10^{-15}, \quad v_e = -\left[1.03 \cdot 10^{22} \cdot \frac{\|\vec{E}\|}{n} + 1.3 \cdot 10^6\right] \cdot \frac{\vec{E}}{\|\vec{E}\|}, \\ & 2.6 \cdot 10^{-17} < \frac{\|\vec{E}\|}{n} \le 10^{-16}, \quad v_e = -\left[7.2973 \cdot 10^{21} \cdot \frac{\|\vec{E}\|}{n} + 1.63 \cdot 10^6\right] \cdot \frac{\vec{E}}{\|\vec{E}\|} \\ & \frac{\|\vec{E}\|}{n} \le 2.6 \cdot 10^{-17}, \quad v_e = -\left[6.87 \cdot 10^{22} \cdot \frac{\|\vec{E}\|}{n} + 3.38 \cdot 10^4\right] \cdot \frac{\vec{E}}{\|\vec{E}\|}, \end{split}$$

Fayssal Benkhaldoun - Adaptive Finite Volume Method in CFD H2AST, Plenary Session, February, 15-17, 2012, Rabat, Morocco

< ∃ >

э

Diffusion corefficient: $n = 2.5 \cdot 10^{19} \text{ cm}^{-3}$.

$$De = \left[0.3341 \cdot 10^9 \cdot \left(\frac{\|\vec{E}\|}{n} \right)^{0.54069} \right] \cdot \frac{\|\vec{v_e}\|}{\|\vec{E}\|}.$$
$$S_e = \frac{\alpha}{n} \cdot \|\vec{v_e}\| \cdot n_e \cdot n,$$

$$\begin{array}{ll} \mathrm{if} & \frac{\|\vec{E}\|}{n} > 1.5 \cdot 10^{-15}, & \frac{\alpha}{n} = 2 \cdot 10^{-16} \cdot \exp\left(\frac{-7.248 \cdot 10^{-15}}{\|\vec{E}\|/n}\right), \\ & \mathrm{else}, & \frac{\alpha}{n} = 6.619 \cdot 10^{-17} \cdot \exp\left(\frac{-5.593 \cdot 10^{-15}}{\|\vec{E}\|/n}\right). \end{array}$$

Fayssal Benkhaldoun - Adaptive Finite Volume Method in CFD H2AST, Plenary Session, February, 15-17, 2012, Rabat, Morocco

Fnite volume method on unstructured triangular adaptive grid;

Upwind scheme for convective term;

Diamond scheme for diffusion term and Poissons equation ;

UMFPACK solver of the sparse linear equation system.

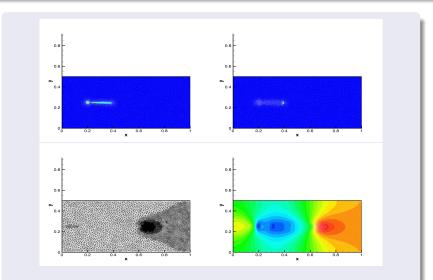
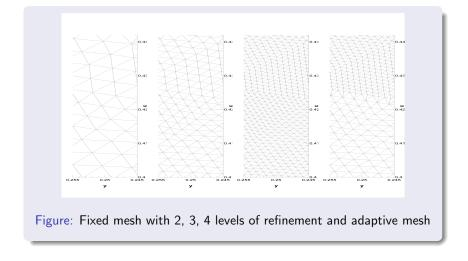


Figure: From left to right and top to bottom: Electron density, source terme, adaptive mesh and Electric field



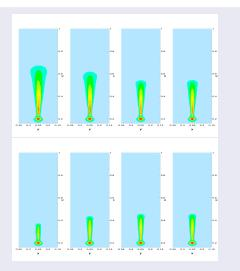


Figure: Electron density. First order (first row), Second order (second row)

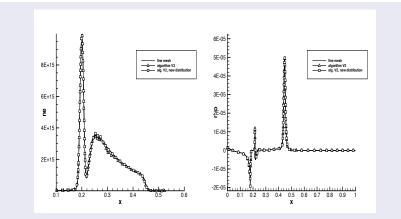


Figure: Second order, comparison of electron density (left) and net charge density (right) computed on fine mesh and mesh with dynamic adaptation

Fayssal Benkhaldoun - Adaptive Finite Volume Method in CFD H2AST, Plenary Session, February, 15-17, 2012, Rabat, Morocco

(4回) (日) (日)

	cells	nodes	number of time steps	CPU time
2 levels	75200	37893	2184	1
3 levels	300800	150985	4899	8.158
4 levels	1203200	602769	11222	58.663
adaptation	18636	9392	10845	1.084

Table: CPU time at $t = 5.25 \cdot 10^{-8} s$ using 2^{nd} order precision

Fayssal Benkhaldoun - Adaptive Finite Volume Method in CFD H2AST, Plenary Session, February, 15-17, 2012, Rabat, Morocco

A B > A B >

Global finite volume method applied to streamer discharge problem;

Accuracy and efficiency of mesh adaptation in 2D framework;

Simplified system of equations;

Ability to capture main problem features;

Localisation of narrow regions whith drastic variation of the solution;

Potential for 3D streamer problems in general configuration;

Possible extention to more general plasma problems.

Bibliography



F. Benkhaldoun, J. Fort, K. Hassouni, Jan Karel, Numerical Solution of 2D Streamer Propagation by Finite Volume Method on Unstructured Grid. , *2nd European Seminar on Coupled Problems*, June 28-July 2, 2010, Pilsen, Czech Republic



Andrew Thornton The impact of transient mitigation schemes on the MAST edge plasma, *University of York*, (2011), Thesis.



Fabien Bndic, Guillaume Lombardi, Khaled Hassouni, Francis Mohasseb, Alix Gicquel, Plasma-Assisted Synthesis: Plasma Experimental Diagnostics and Modeling, *Ultrananocrystalline Diamond*, 2006, Pages 185-228

Claudine Gorse, Khaled Hassouni, Annarita Laricchiuta, Chemical physics of low temperature plasmas (in honour of Mario Capitelli), *Chemical Physics*, In Press, Corrected Proof, Available online 27 December 2011



A. Bourdon, V. P. Pasko, N. Y. Liu, S. Celestin, P. Segur and E. Marode, Efficient models for photoionization produced by non-thermal gas discharges in air based on radiative transfer and the Helmholtz equations, *Plasma Sources Sci. Technol.*, 16 (2007) 656–678.



A. Bourdon, D. Bessieres, J. Paillol, A. Michau, K. Hassouni, E. Marode, P. Segur, Influence of numerical schemes on positive streamer propagation, *Proceedings of the 27th International Conference on Phenomena in Ionized Gases*, Eindhoven, The Netherlands, (2005), pp. 17422.

(日) (同) (三) (三)

TRANSPORT IN POROUS MEDIA

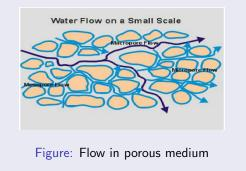
in collaboration with Amadou Mahamane⁺ and Mohammed Seaid*

⁺ Professeur at Bamako University, Mali
 * Professor at School of Engineering, Durham University, UK

Porous medium

Definition

Porous medium: material containing pores (voids); Skeletal portion of the material: "matrix" or "frame"; Pores typically filled with fluid (liquid or gas); Skeletal material: usually a solid; Foams also often analyzed using concept of porous media.



Porous media: liquid phase in solid pores;

Fundamental in civil engineering and environmental problems:

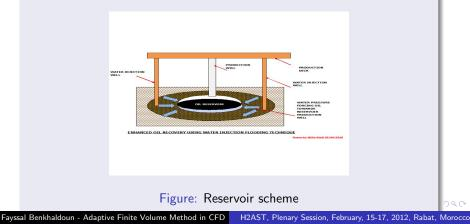
- * transport of substances,
- * exchanges between solid phases,
- * mechanical stresses by phase changes (crystallization, evaporation);

"Simple" porous media: liquid phase in simple porous solid: relatively well known;

Porous materials in civil engineering or environment: generally multi-component, multi-phase and multi-scales.

Key processes in many engineering applications, Hydrocarbon and geothermal reservoirs; Wide range of applications: Reservoir simulation,

CO2 storage and fundamental flow physics in porous media.



CO2 storage

Transport of dissolved chemical components, (CO2, NaCl, CH4); Different fluid phases (e.g., water, oil, gas); Pore spaces in geological formations underground; Large number of geological and reservoir engineering processes.




Figure: Enhancing oil recovery and CO2 storage

Fayssal Benkhaldoun - Adaptive Finite Volume Method in CFD H2AST, Plenary Session, February, 15-17, 2012, Rabat, Morocco

- 4 周 ト 4 戸 ト 4 戸 ト

Applications include: Storing greenhouse gases; CO2 in saline aquifers and oil fields; Enhancing recovery of oil and gas from hydrocarbon reservoirs; Injection of chemicals or viscosifying polymers; Fow in the vicinity of radioactive waste repositories; Remediation of contaminants in groundwater aquifers.

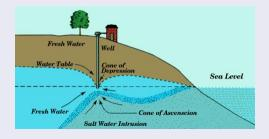


Figure: Fresh and salt water mixing

Fow and transport processes: Different spatial and temporal scales, Also locall differences;

Highly complex processes in one part of the system: necessity of fine spatial and temporal resolution;

In other parts of the system, physically simpler processes: examination on coarser scales.

Considering the porous medium: Heterogeneous structure, High dependence on the spatial scale. Darcy law: simplest an popular law to describe filtration of a fluid in porous medium.

Filtration velocity proportional to difference between body force and pressure gradient.

A B + A B +

The governing equations consist of the pressure equation:

$$\mathbf{q} = -d(u)\mathbb{K}(\mathbf{x})
abla p,$$
 $(\mathbf{x},t)\in\Omega imes(0,T],$

$$abla \cdot \mathbf{q} = \mathbf{0}, \qquad (\mathbf{x}, t) \in \Omega \times (\mathbf{0}, T]$$

$$\mathbf{q} \cdot \mathbf{n}_{|\Gamma_1} = -1.4, \quad \mathbf{q} \cdot \mathbf{n}_{|\Gamma_2} = 0, \quad p_{|\Gamma_3} = 0, \quad t \in (0, T],$$

and the saturation equation

$$\phi(\mathbf{x})\frac{\partial u}{\partial t} - \nabla \cdot (b(u)\mathbf{q} - \mathbb{K}(\mathbf{x})a(\mathbf{u})\nabla \mathbf{u}) = 0, \ (\mathbf{x}, t) \in \Omega \times (0, T],$$
$$u_{|\Gamma_1} = 1, \quad \mathbb{K} \cdot \mathbf{n}_{|\Gamma_2} = 0, \qquad u_{|\Gamma_3} = 0, \ t \in (0, T],$$
$$u(\mathbf{x}, 0) = u_0(\mathbf{x}), \qquad \mathbf{x} \in \Omega,$$

- p: Pressure,
- q: Darcy velocity, u: Saturation,
- K: Permeability of the medium,
- ϕ : Porosity

 $d(u) = k_w(u) + k_o(u)$: Total mobility.

$$b(u) = \frac{k_w(u)}{k_w(u) + k_o(u)}, \qquad a(u) = \frac{k_w(u)k_o(u)}{k_w(u) + k_o(u)}p'(u),$$

p(u): capillary pressure. The initial condition u_0 is defined as:

 $u_0(\mathbf{x}) = 1$ if $\mathbf{x} \in \Gamma_1$ and 0 elsewhere

Fayssal Benkhaldoun - Adaptive Finite Volume Method in CFD H2AST, Plenary Session, February, 15-17, 2012, Rabat, Morocco

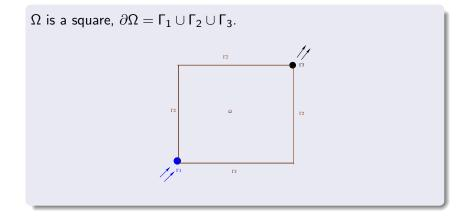
Fnite volume method on unstructured triangular adaptive grid;

Upwind scheme for convective term;

Diamond scheme for diffusion term and Darcy equation;

GMRES solver of the sparse linear equation system.

Numerical simulation



Fayssal Benkhaldoun - Adaptive Finite Volume Method in CFD H2AST, Plenary Session, February, 15-17, 2012, Rabat, Morocco

ゆ ト イヨ ト イヨト

э

Numerical simulation

Initial & boundary conditions

$$u^{0}(x) = \begin{cases} 1 \text{ si } x \in \Gamma_{1} \\ 0 \text{ si } x \in \Omega \setminus \Gamma_{1}. \end{cases}$$
$$\cdot n|_{\Gamma_{1}} = -q_{d}, \ \mathbf{q} \cdot \mathbf{n}|_{\Gamma_{2}} = 0, \ P|_{\Gamma_{3}} = 0 \end{cases}$$

$$u|_{\Gamma_1} = 1, \ \nabla \alpha(u) \cdot \mathbf{n}|_{\Gamma_2} = 0, \ u|_{\Gamma_3} = 0$$

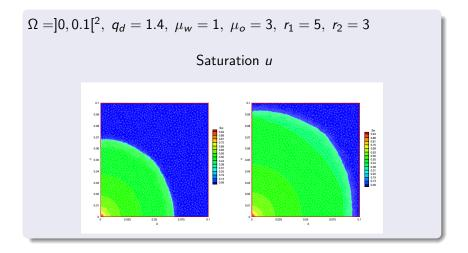
q

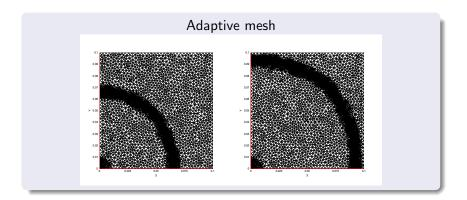
Capilarity and mobility models $p_c(u) = -[(1-u)/u]^{\frac{1}{2}}$. $k_w(u) = \frac{1}{2\mu_w}u^{r_1}$, $k_o(u) = \frac{(1-u)^{r_2}}{\mu_o}$.

Fayssal Benkhaldoun - Adaptive Finite Volume Method in CFD H2AST, Plenary Session, February, 15-17, 2012, Rabat, Morocco

伺 と く ヨ と く ヨ と … ヨ

Homogeneous Isotrope Reservoir

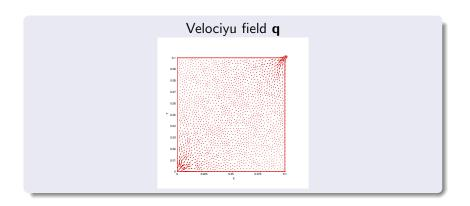




Fayssal Benkhaldoun - Adaptive Finite Volume Method in CFD H2AST, Plenary Session, February, 15-17, 2012, Rabat, Morocco

-

=



Fayssal Benkhaldoun - Adaptive Finite Volume Method in CFD H2AST, Plenary Session, February, 15-17, 2012, Rabat, Morocco

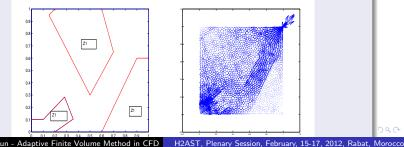
3 N 3

Heterogeneous Reservoir

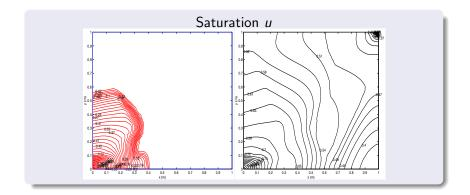
$$\Omega =]0,1[^2, \ q_d = 0.5, \ \mu_w = 1, \ \mu_o = 10, \ r_1 = 3, \ r_2 = 3$$

$$\mathbb{K}(\mathbf{x}) = \begin{cases} \begin{bmatrix} 0.1 & 0.03 \\ 0.03 & 0.1 \end{bmatrix} \text{ si } \mathbf{x} \in Z_1 \\ \\ \begin{bmatrix} 1 & 0.3 \\ 0.3 & 1 \end{bmatrix} \text{ si } \mathbf{x} \in \Omega \backslash Z_1 \end{cases}$$

Heterogeneous domain and velocity



Fayssal Benkhaldoun - Adaptive Finite Volume Method in CFD



Fayssal Benkhaldoun - Adaptive Finite Volume Method in CFD H2AST, Plenary Session, February, 15-17, 2012, Rabat, Morocco

▲圖 ▶ ▲ 臣 ▶ ▲ 臣 ▶

э

Comments and future

Interaction between Darcy pressure and saturation well detected;

Accurate adaptive cell-centered finite volume method;

Significant reduction of the computational cost;

Next step: 3D simulations.

Publications

- F. Benkhaldoun, A. Mahamane, M. Seaid, "Adaptive cell-centered finite volume method for non-homogeneous diffusion problems: Application to transport in porous media", *Finite Volumes for Complex Applications VI*, Vol. 2, pp: 79-87 (2011)
- F. Benkhaldoun, A. Mahamane, M. Seaid, A comparative study of some time integration schemes for the finite volume solution of heterogeneous diffusion problems, (2010), IT AS CR, ISBN 978-80-87012-25-3, pp: 11-14.
- A. Mahamane, F. Benkhaldoun, O. Diallo, "Simulation numrique par volumes finis d'un coulement diphasique eau-ptrole en milieu poreux". (French) [Numerical finite volume simulation of two-phase (oil-water) flow in porous media], *Afrika Math.* (3) **20** (2009), 85–103.
- A. Mahamane, Analyse et estimation d'erreur en volumes finis, Application aux écoulements en milieu poreux et à l'adaptation de maillage, *Dissertation, Université Paris 13*, 2009.

Bibliography

- J. Niessner, R. Helmig Multi-physics modeling of flow and transport in porous media using a downscaling approach *Advances in Water Resources*, 32 (2009) 845850
- Eduard Marusica-Paloka, Igor Pazanin, Sanja Marusica, Comparison between Darcy and Brinkman laws in a fracture, Applied Mathematics and Computation, Under press.
- Sebastian Geiger, Karen S. Schmid, Yan Zaretskiy, Mathematical analysis and numerical simulation of multi-phase multicomponent flow in heterogeneous porous media *Current Opinion in Colloid Interface Science*, Under press.

同 ト イ ヨ ト イ ヨ ト

Acknowledgments

- Imad Elmahi, ENSAO, Université Oujda, Morocco
- Jaroslav Fort, Head of Department of Applied Mathematics, Czech Technical University of Prague
- Khaled Hassouni, Head of Laboratoire des Sciences des Procédés et des Matriaux (LSPM) - CNRS - France
- Amadou Mahamane, Bamako University, Mali
- Mohammed Seaid, School of Engineering, Durham University, UK